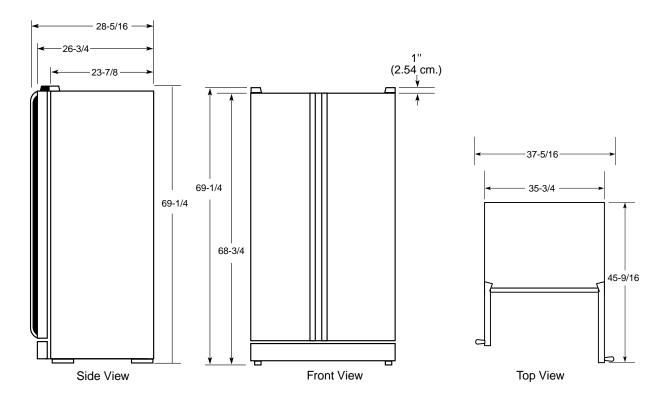


Case Dimensions (in inches/cm.)



For answers to your Monogram[®] GE Profile[™] or GE appliance questions, visit our website at GEAppliances.com or call GE Answer Center[®] service, 800.626.2000.



Listed by Underwriters Laboratories

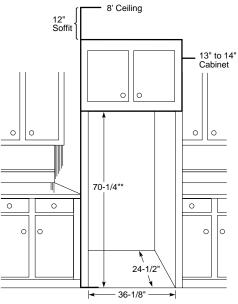
(R)



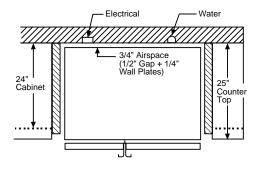
Rough-In Dimensions

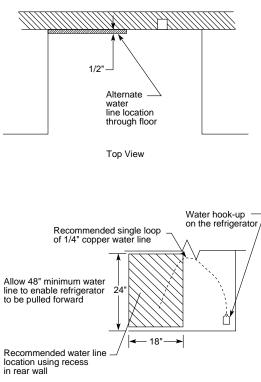
Standard, New Construction and Replacement Installation

- All wall/floor molding should be removed prior to installation.
- Water recess on rear wall recommended to prevent water line damage. 48" minimum length 1/4" diameter water line tubing recommended.
- When possible, recess both copper water line and electrical outlet. (See local codes)
- Front and rear leveling legs are adjustable for the built-in look. (See owner's manual)
- If optional collar trim kit is to be used or anticipated, see collar trim installation on next page for different rough-in dimensions.



The rough-in dimension of 70-1/4 is minimum and is measured from the finished floor to top of opening (or the underside of the overhead cabinets). For Models with Trim Kit: If frameless style cabinets are planned for above the refrigerator, you may need to consider adding a maximum of 1/4* (70-1/2*) to height of opening to allow additional clearance between cabinet doors and top of refrigerator trim when cabinet doors are in open position.





Installation of Water and Electrical Outlets

Rear Wall View

For answers to your Monogram,[®] GE Profile[™] or GE appliance questions, visit our website at GEAppliances.com or call GE Answer Center[®] service, 800.626.2000.



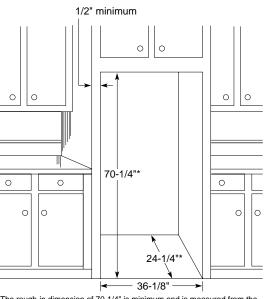


Listed by Underwriters Laboratories



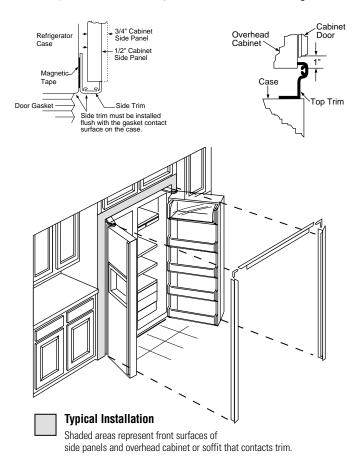
Collar Trim Installation

An enclosure is **required** to match up to the trim, see Typical Installation. To obtain the most integrated look, the cabinet or soffit above the refrigerator should extend out to the same depth as the side panels. The refrigerator opening must have minimum dimensions of 70-1/4" high x 36-1/8" wide x 24-1/2" deep as shown at right. If there is an overhead cabinet, allow 1" for cabinet door clearance with the top trim piece so the cabinet doors can be opened without hitting the top trim. If 1/2" side panels are used, then side trim and panel will be even. If 3/4" side panels are used, then some of the side panel will extend beyond the trim and must be finished.



*The rough-in dimension of 70-1/4" is minimum and is measured from the finished floor to top of opening (or the underside of the overhead cabinets). For Models with Trim Kit: If frameless style cabinets are planned for above the refrigerator, you may need to consider adding a maximum of 1/4" (70-1/2") to height of opening to allow additional clearance between cabinet doors and top of refrigerator trim when cabinet doors are in open position.

IMPORTANT: Before finalizing specifications for your GE Profile CustomStyle Refrigerator, please NOTE: • A minimum of 36-1/8" is required for refrigerator installation with collar • Be sure to allow for 1/2" or 3/4" side panels in addition to the 36-1/8" minimum

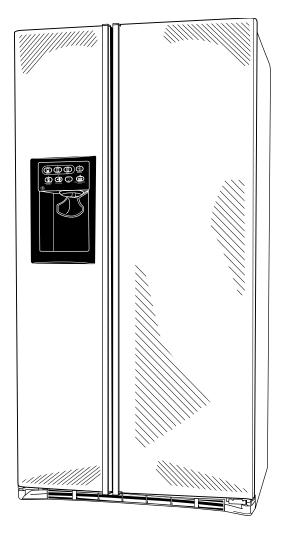


For answers to your Monogram,[®] GE Profile[™] or GE appliance questions, visit our website at GEAppliances.com or call GE Answer Center[®] service, 800.626.2000.



Listed by Underwriters Laboratories





Features and Benefits

- 22.7 cu. ft. Capacity (Fresh Food 14.4 cu ft / Freezer 8.3 cu ft)
- Energy Star Qualified
- CustomCool[™] Technology
- ClimateKeeper[™] System
- Digital Temperature Display
- Upfront Electronic Touch Temperature Control
- TurboCool[™] Setting
- SmartWater[™] Plus Provides Cleaner, Better Tasting Water and Ice through the LightTouch! Dispenser
- Integrated Shelf Support System
- FrostGuard[™]Technology
- Full-extension Slide 'N Store[™] Freezer Baskets (1 Plus)
- Quick Ice[™] Setting
- Door Alarm
- Child Lock
- 3 Tilt-Out Freezer Storage Bins (2 Adjustable)
- Tri-Level Lighting
- 5 Fresh Food ClearLook[™] Modular Door Shelves (4 Adjustable)
- QuickSpace[™] Shelf
- 3 Adjustable Glass Fresh Food Cabinet Shelves (2 Slide-Out, Spill-Proof)
- Electronic Icemaker
- Premium Quiet Design
- Model PSH23SGNBS–Stainless steel